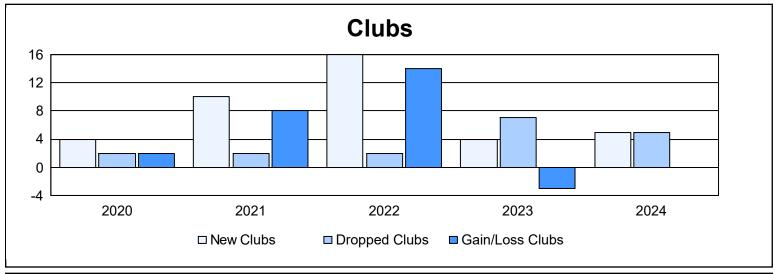
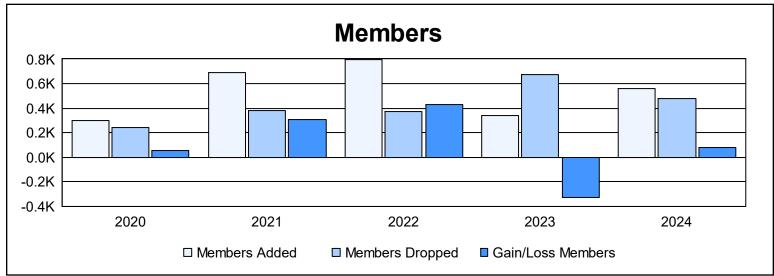
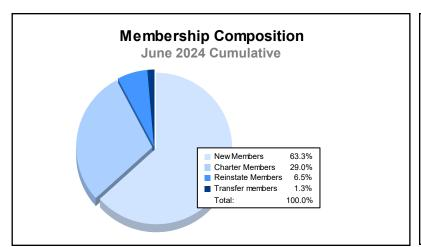
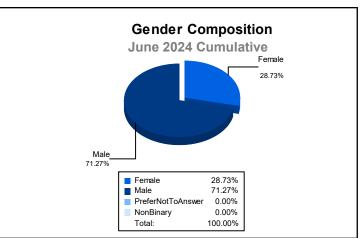
District 3234D1 As of June 2024 Cumulative

Year	New Clubs	Dropped Clubs	Gain/ Loss Clubs	New Members	Charter Members	Reinstate Members	Transfer Members	Total Member Added	Total Members Dropped	Gain/ Loss Members
2019-2020	4	2	2	199	92	9	1	301	244	57
2020-2021	10	2	8	364	297	23	2	686	378	308
2021-2022	16	2	14	332	421	42	4	799	371	428
2022-2023	4	7	-3	134	190	14	4	342	674	-332
2023-2024	5	5	0	352	161	36	7	556	479	77
Average	8	4	4	276	232	25	4	537	429	108









MBR0065 Page 2 of 2 9/11/2024 1:36:08PM